















The trusted name in Australia for over 70 years

Australian Made · Australian Owned · Australian Tough · For Over 70 years

From humble beginnings in a small factory located in Mortlake, NSW to today, Millard Caravans is one of Australia's most respected and highly regarded caravans with a proven track record since 1947. After all this time we're still one of the best caravan manufacturers in Australia, with all Millard Caravans hand-built in our Ingleburn, Sydney factory.

We pride ourselves on **value for money**. We make sure our caravans have everything you need, plus that little extra luxury that you deserve. Quality is at the core of everything we do. We only work with the best of the best and source the highest quality materials, finishes and appliances, just for you.

Our **customer service** is what sets us apart. We're always finding ways to put you first and help you to make the best decisions so we can build your dream caravan together. Using **cutting edge manufacturing** technics and materials, our architecturally designed caravans are built to reflect your tastes and the lifestyle you want to live.

5 year Structural + 2 year Manufacturing warranty

All Millard Caravans are built to last with a hot dipped galvanised chassis, an Aluminium structural wall frame and full piece composite roof.

This gives you peace of mind in the longevity of the life of your quality-built Millard caravan which is backed by our commitment and promise of a 5 year Structural and 2 year Manufacturing warranty*.

Millard Caravans are accredited by RVMAP, the official accreditation key of the caravan industry. The RVMAP accreditation key is a symbol of a manufacturer's commitment to consistently build and supply quality products that adhere to all relevant Australian design rules, regulations and standards.

Millard Caravans was granted vehicle approval on the 27th June 2022 by the Department of Infrastructure, Transport and Regional Department and Communication.

The significance of this approval means that our entire range; MFLOW, TOURA, and BREAKAWAY are fully compliant to Australian Design Rules (ADR).

Millard Caravans VTA (Vehicle Type Arppvoal) VTA-060501





melou

The MFLOW range

The on-road MFLOW is Millard's latest range, designed for families and couples looking for a feature-packed van at an affordable price.

Built with our signature hot-dipped galvanised chassis, single-sheet roof and aluminium frame, the Mflow's uncompromising quality makes it the ultimate companion on your family holidays.

MFLOW comes with more standard features eliminating the need to add-on options. Select upgrades and styling options are available across our standardised couple and bunk models.



Built with our signature hot-dipped galvanised chassis, single-sheet roof and aluminium frame. The MFLOW is manufactured with easily maintained flat light weight sandwich panel consisting of low density polyethylene core bonded to two thin coil coated aluminium sheets. The standard colour for the composite panel is white but also available in silver. dark grey and charcoal.

The list of exterior inclusions is endless, with 2x200w solar panel, external awning, power point + TV point, external speakers, reversing camera, and extra annex lights all included as standard.

High black checkerplate cladding also comes as standard to protect your investment from the harsh conditions on the road and optional add-ons include toolbox with slider, mesh stoneguard, bike racks, and outdoor kitchen.

For a full list of all standard inclusions and options please view the Specifications list in the back of this brochure.

Exterior decals on all MFLOW models can be selected in one of four specially designed colour schemes.

Exterior Decal Options

MILLARD

Red

Exterior Panel Options

White



Interior

Millard Caravans feature the latest appliances, durable luxury finishes, CNC cabinetry, and all the modern technology required to ensure the perfect balance of comfort and longevity.

Our interior finishes and colour palettes have been expertly designed to compliment the Australian landscape and to create a timeless, tranquil oasis when on the road.





New MFlow has even more storage room with the introduction of a corner cupboard.

The MFLOW range features Dometic Airconditioning, Dometic full oven, Exclusive front loader washing machine, TV, Radio and Speakers, Microwave and Dometic 188-224lt (model dependant) fridges.

Our Smart TV's range from 24" to 27" dependant on layout and size.



New MFlow has headrest support and washing machine concealed behind a cupboard door The new fully moulded acrylic face shower feels more elegant and spacious with the transparent glass shower door.

Interior



21ft 6 RD — Side Club Lounge

Black Pack Enhancement





19ft6 CD — Dinette



Electrical

Although Millard caravans are known for it's famous DNA (Hot Dipped Gavanised Chassis, Aluminium Frame and One-Piece Roof), they are designed to please with their spacious layouts & high end finishes.

With all these features in place, Millard Caravans also ensures you have the latest in electrical industry-leading power.

Millard's MFLOW caravan comes with a lithium battery, more solar units and BMPRO's ASPERO Battery Management system and information display that powers your loads, charges your battery and provides you with real-time information about your battery status and water tank levels.

- BMPRO ASPERO Battery Management System
- BMPRO ASPERO Display Unit
 1x 120AH Lithium Battery
- 2x 200W Solar Panels .
- 3x Water Tank feeders with 3 dipper water level indicators




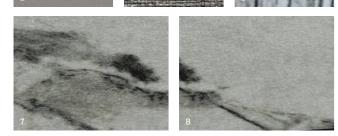
BATTERY		W/ LE		IR 1 LS	TAN	IK	
AGM CHARGING LITHIUM	AC MAINS AUXILLARY SOLAR	1 2 3 4	•	•	•	:	
	P1 (P2)	Λ	S	P	BM		

Interior Schemes

Design 1

The perfect blend of greys with white to create a restful retreat





Design 3 Warm neutrals to relax or simply free your mind from life's worries



Key 1. Cabinetry Doors Top 2. Cabinetry Doors Bottom


Millard Caravans

3. Upholstery PU Leather Option 4. Upholstery Fabric Option


5. Curtain 6. Flooring

Luxurious creams creating a cosy haven and soothing sanctuary

Design 2



Design 4 The warm white brings the shared space together, filled with an




7. Kitchen & Vanity Splashback 8. Kitchen & Vanity Benchtop

Design 5

Timeless colour scheme, creating a harmonious and calm atmosphere



Design 7 Bold design yet a calming and relaxed space, warm and inviting



Note 1. Cabinetry Doors Bottom presets the Fridge/Microwave cabinetry colour. Note 2. Cabinetry Doors Top presets the Bedroom cabinetry colour (All doors Top + Bottom). Note 3. Cabinetry Doors Top presets the Bathroom Vanity & Overhead cabinetry colour (All doors Top + Bottom).

Colourways: Please note you can mix and match colours from the 8 options. Ideally the recommendations from Millards designer team should be followed. Please note colour variations occur from batch to batch and from the presented images MFLOW

14


Design 6

The timber theme creates a natural environment of the outdoors



Design 8

Fresh, crisp feel with bold statements of white and grey undertones



Choose from our range of value-packed standard layouts designed to accommodate couples and families, and feel free to talk to us about optional upgrades to make the MFLOW your own.

MFLOW 17ft 6

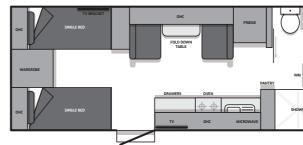
Centre Door (CD)



MFLOW 19ft 6

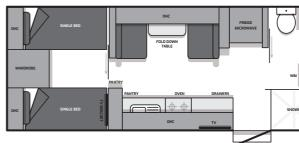
Centre Door (CD)





Rear Door (RD)

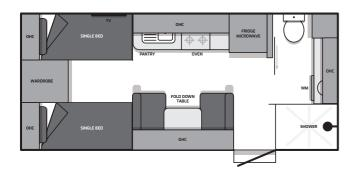




Key OHC Overhead cupboard Shower Shower	Fridge MW	Fridge Microwave
---	--------------	---------------------

Rear Door (RD)





Key OHC Overhead cupboard Shower Shower

Fridge Fridge MW Microwave WM Washing Machine Wardobe Robe TV Television





Choose from our range of value-packed standard layouts designed to accommodate couples and families, and feel free to talk to us about optional upgrades to make the MFLOW your own.

MFLOW 21ft 6

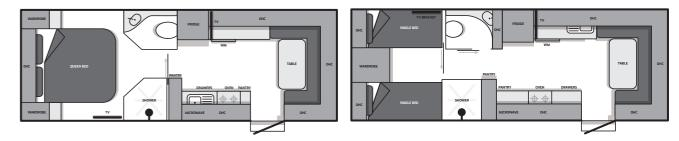
Centre Door (CD)

Rear Door (RD)



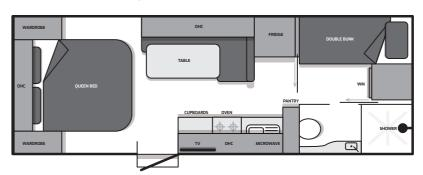
MFLOW 21ft 6

Rear Door (RD) Centre Bathroom



MFLOW 22ft Double Bunk

Centre Door (CD) (Optional Third Bunk)





Key OHC Shower Overhead cupboard Shower

Fridge MW Fridge Microwave WM Robe TV Washing Machine Robe

Television

Key		
OHC	Overhead cupboard	Fridge
Shower	Shower	MW

Specifications

Model	17ft 6	19ft 6	21ft 6	22ft Double Bun
Door Position	CD or RD	CD or RD	CD or RD	C/D
Seating Standard	L- Lounge	Dinette	Dinette	L- Lounge
Seating Options	2 200182	L- lounge	Side Club	c cour.8c
		e tounge	Rear Club	
			itea etab	
Dimensions (MM)				
External length	5475	6075	6675	6835
Internal Length	5350	5950	6550	6710
Total Length includes A frame & Spare Wheel	7760	8360	8790	9120
External width (including Rollup Awning)	2500	2500	2500	2500
nternal width	2285	2285	2285	2285
Internal Height	2010	2010	2010	2010
External Height with AC	2980	2980	2980	2980
Ball Weight	115	195	200	205
- Tare	2150	2500	2665	2650
ATM (see Note 4)	2500 + Ball Weight	3500	3500	3500
Carry Load or Payload	350 + Ball Weight	1000	835	850
Construction Hot Dip 6" Galvanised Chassis	•		•	
		•		•
Aluminium Wall Frame Full Piece Composite Roof	•	•	•	
	•		•	
nsulation to Walls and Ceilings	•	-	-	
Marine Ply Flooring	•		•	
Aluminium Composite Panel (White, Silver, Grey and Charcoal) Alko Leaf Spring suspension 2.5T , 12 inch brakes		•	-	-
Alko Leaf Spring suspension 3.5T, 12 inch brakes				
אנט נפמן סדוווע גטגאפוואטון ס.סד, וב ווכון הנאפג + ב אמוצפו	NA	•	•	•
5inch wheels (with 2 inch Raiser) - Black with Coloured Inserts	NA	•	•	•
Ginch wheels (with 2inch Raisers) - Black with Coloured Inserts		0	0	0
Black Checker Plate, approx 550mm on sides	•	•	•	
/inyl Decals Colours: Gold, Red, Blue, Silver, Charcoal		•		
2 x 95litre Water Tanks	•	•	•	•
arey Water Tank (110 litres)		•		
Picnic Table with Map	•	•	•	•
Mains Tap to A Frame & Mains Pressure				•
2 x 9kg Gas Bottles	•		•	
Two Solar Panel with Regulator (200watts each)				•
External Awning with Centre support Bracket	•	•		
as Bayonet				

Key	
•	Standard
0	Optional
NA	Not Available

Model	17ft 6
External Power Point and TV Point	•
External Shower	•
External TV Point + Arm+ Locker	0
Tool Box with One slider	0
External Speakers	•
Reversing Camera	•
Annexe Lights: Door side x3	•
LED Bar Light : Front and Back	•
Additional Spare Wheel	0
Grab Handles Front Only	٥

Exterior	
Lithium Battery - 125 AH	•
BMPRO ASPERO Management System	•
20amp Booster	•
Information Display - Water level indicators and Battery monitor	•
Anderson Plug	•
Smart TV	24"

Interior	
CNC Cabinetry	•
Exclusive Upholstery Designs and Fabrics	•
Full Size Bedhead with pocket spring mattress	
Pull Out Foot Rests	•
Dometic Ibis 4 Air Conditioner	•
Dometic RUA6408X 2 Door ABSRP Fridge 3WAY 188L	•
Dometic RUA8408X 2 Door ABSRP Fridge 3WAY 224L	NA
Dometic RUC 6408X 2 Door Compressor Firdge 188L	0
Dometic RUC 8408X 2 Door Compressor Fridge 224L	NA
Dometic MC101 Full Oven 3 Burner + 1 Gas - Grill - Oven	•
Dometic MC102 Cooktop 3 Burner + 1 Gas - Grill	0
Microwave	•
Slimline RangeHood	•
QFlow Exclusive Front Loader Washing Machine	•
Winegard HD Antenna	•
Additional TV Point Plus Wall Bracket	0
Additional Smart TV + Arm	0
Sirocco Fans	0
Skylight Hatch with LED lighting (450x400mm)	•
Skylight Hatch with LED lighting (700x500mm)	NA
Ensuite - White Round Basin / Chrome fittings	•

10() 6	214 6	
19ft 6	21ft 6	22ft Double Bunk
•	•	•
•	•	•
0	0	0
0	0	0
•	•	•
•	•	•
•	•	•
•	•	•
0	0	0
٥	ø	۵

•	•	•
•	•	•
•	•	•
•	•	•
•	•	•
27"	27"	27"

•	•	•
•	•	•
•	•	•
•	•	•
•	•	•
•	NA	NA
NA	•	•
0	NA	NA
NA	0	0
•	•	•
0	0	0
•	•	•
•	•	•
•	•	•
•	•	•
0	•	٥
0	0	0
0	0	0
NA	NA	NA
•	•	•
•	•	•

Specifications

Optional Extras

Model	17ft 6	19ft 6	21ft6	22ft Double Bunk
Fold Down Dining Table	NA	•	Subject to Seating Configuration	NA
Telescopic Dining Table with Tic Cushion	•	0		•
2 Bathroom Exhaust Hatches	•	•	•	•
Sliding door at Ensuite	•	•	•	•
Inline water filter at kitchen tap	•	•	•	•
Family Bunk Van				
Additional Bunk	-	-	-	0
External Access Hatch 893x228mm (under 1st Bunk Bed for Double Bunks only)	-	-	-	0
Bed Configuration				
Single Beds	0	0	0	0
Single Beds - Additional TV For 19ft6 RD, 19ft6 CD, 21ft6 RD & 21ft6 CD	0	0	0	0
Safety				
Breakaway Safety System	•	•	•	•
Fire Extinguisher	•	•	•	•
Smoke Alarm	•	•	•	•
Door - 1850mm External 4 Pin lock with Security Screen	•	•	•	•
AL-KO ESC (Electronic Stability Control)	0	0	0	0
Design				
Fabric/Splash Board, Vanity, Kitchen Bench				
Number of Colour Combinations	8	8	8	8
Dining/Seating Configuration				
L- Lounge with one end foot rest and Tic Cushion	•	0	NA	•
Dinette / Café with End Foot Rests	NA	•	•	NA
Rear Club Lounge with Tic Cushion - 21ft6 RD	NA	NA	•	NA
Side Club Lounge with End Foot Rests & Bed Conversion - 21ft6 CD & RD	NA	NA	•	NA

Note 1:

Mesh Stone Guard or Tool Box, cannot be a combination unless gas bottles are relocated in the toolbox

Note 2:

The tow ball and tare weights are only a guide and will change dependent on accessories fitted to your caravan. It is advisable to discuss this with your Millard Caravans Dealer covering your specific requirements. Miilard Caravans allows an amount of additional weight (Payload) for each individual unit manufactured above the initial manufactured Tare weight of the unit.

Note 3:

Options are layout dependent and some options are not available on certain models. Please confirm with the dealer.

Note 4: For 17ft6 Mflow, increase to 16 inch wheels, the ATM is 2500kgs plus the ball weight

Note 5: Maximum solar panels 2 x 200W, otherwise alternate management system required.

Note 6:

Product substitution may occur at times due to supply shortages, product discontinuation, product recall or other unforeseen reasons. Millard will inform the Dealer of the change which does not constitute a reason for order cancellation nor delaying the completion of the Caravan.

Кеу

22

- Standard Optional
- NA . Not Available

Black Pack Option (Inclusions Noted)
Matt Black Kitchen Sink
Matt Black Basin
Matt Black Shower Rail and Head
Matt Black SingleTowel Rack
Matt Black Tiolet Roll Holder
Black Handles

Internal Options Additional Bunk

Single Beds (Drop Down Doors under bed and BedSide Drawers) Telescopic Dining Table with Tic Cushion

Plumbing
Truma Combi D6 Diesel Heater WMK Black
Eberspacher D2 Diesel Heater
Webasto AT2000 Diesel Heater with 12 litre Tank
Aufocus Diesel Heater
Truma Vario Gas Heater
Swift801Yr Swivel Slide Out BBQ
Dometic Slide Out Kitchen
Dometic MC102 Cooktop 3 Burner + 1 Gas - Grill
Truma AquGo HWS
Drink Water Filter + Gooseneck Tap (Chrome)
Dometic RUC 6408X 2 Door Compressor Fridge 188L
Dometic RUC 8408X 2 Door Compressor Fridge 224L

External Options

Bike Rack

D035 Coupling

Mesh/Stone Guard (Note 1)

AL-KO ESC (Electronic Stability Control)

Pressure Hatch / Scupper Vent

893x228mm Access Hatch (under 1st Bunk Bed for Double Bunks only)

Front Window with Cover

Upgrade to 16 Inch Wheels

Tool Box with One Slider

Skylight Hatch with LED Lighting

Underslung Wheel Carrier

Double Bar Rear Bumper Bar

Additional Spare Wheel

Gas Bottles inside the Toolbox

Electrical

Additional Solar Panel and Regulator 200 watts (Note 5)

12V Sirrocco Fans (White or Black)

Additional 12V Power Point Outlet

Additional External Power Point

Additional Internal Double Power Point

External TV Point + Arm + Locker

Additional Battery

Extra Annexe Light

External Bar Light

Sphere Satellite System

Additonal Internal TV Point

Additional Internal TV Point + TV + Bracket

Alternate Lithium Battery Package (Refer to Lithium Option Bundles)

AGM 100AH Battery

Alko Tow Assist




Your ticket to *freedom*

Unit 1/36-42 Orange Grove Road, Warwick Farm NSW 2170

02 9829 2055

info@millardrv.com.au





millardcaravans.com.au

